

POTABLE AND RECYCLED WATER RATES

October 25, 2023



Presentation and

Strategic Plan Goals

- Abundant, Local, Reliable and Safe Water Supply
- Perpetually Renew & Improve Infrastructure
- Financial Responsibility
- Increase Favorable Opinion
- Attract, Develop and Retain Skilled **Employees**
- **Excellent Customer Service**
- Participate in Regional and Statewide Water Issues





Mesa Water

- Financially Strong
- **AAA** ratings

STANDARD &POOR'S

FitchRatings





3 | October 25, 2023

Agenda

- Recap of Financial Plan Assumptions
- Selected Financial Plan
- **Review Adjustments**
- **Typical Single Family Bill Impacts**



Rate Discussions

- Wednesday, April 18, 2023: Discussed Water Rates
- Wednesday, May 24, 2023: Discussed Hiring a Rate Consultant
- Wednesday, August 9, 2023: Awarded a Contract to Raftelis to Conduct a Rate Study
- Wednesday, September 13, 2023: Reviewed Rate Options
- Wednesday, October 11, 2023: Reviewed Rate Options
- Wednesday, October 25, 2023: Board Received Final Draft of Rate Study. Reviewed Rate Options and Schedule a Public Hearing

MesaWater DISTRICT®

5 | October 25, 2023

Infrastructure





Infrastructure







7 | October 25, 2023

Croddy Well Site





Reservoir 2 Construction





MesaWater
DISTRICT®

9 | October 25, 2023

Inflation Assumptions

			Fiscal Year		
Line Item	2024	2025	2026	2027	2028
General	4.5%	4.5%	4.5%	4.5%	4.5%
Payroll	4.0%	3.0%	3.0%	3.0%	3.0%
Utilities	7.0%	6.6%	6.6%	6.6%	6.6%
Groundwater Basin Replenishment Assessment	11.8%	10.8%	11.0%	10.0%	10.0%
Imported Water Volumetric Costs	4.9%	5.3%	6.5%	6.0%	6.0%
Imported Water Fixed Supply Costs	3.5%	7.0%	6.0%	6.0%	6.0%



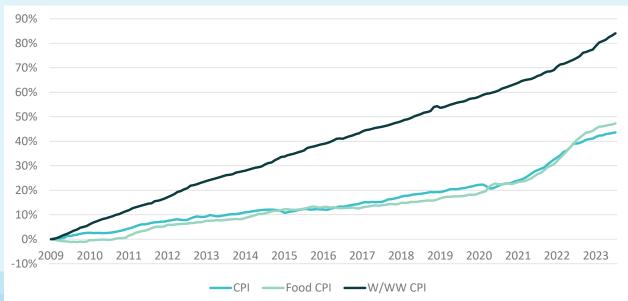
Financial Plan Considerations

- Three main charges:
 - 1. Basic Charge (fixed charge)
 - Volumetric Rate (\$/hundred cubic feet)
 - 3. Capital Charge
- District has submitted capital charges to the county for FY 2024



11 | October 25, 2023

National Utility Rates vs Other Goods



Proposed Financial Plan

- Adjust Rates by 5%
- Lowest Debt Coverage 2.30
- Lowest Days Cash 112
- Lowest Cash on Hand \$12.7 MM



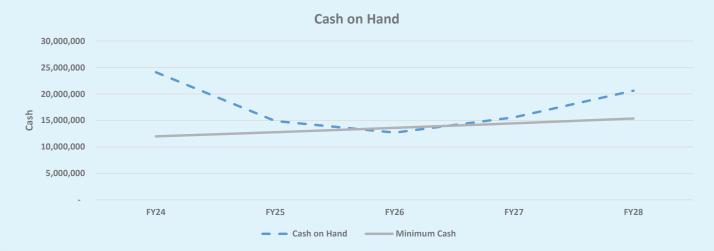
13 | October 25, 2023

Proposed Financial Plan - Days Cash





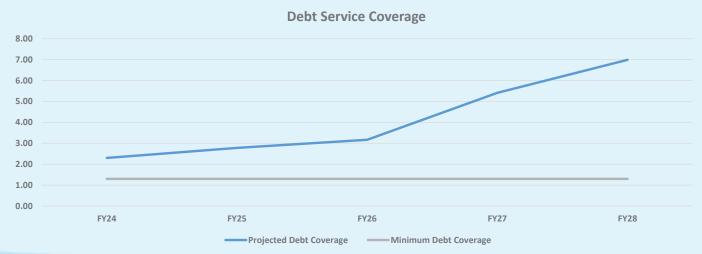
Proposed Financial Plan – Cash on Hand



MesaWater DISTRICT®

15 | October 25, 2023

Proposed Financial Plan – Debt Coverage





Source of Potable Water Income – FY 2024

Meter Size	# of Meters	Total Revenue	% of Potable Water Revenue
5/8"	16,850	\$16,243,856	36%
3/4"	2,178	\$3,002,199	7%
1"	3,079	\$5,395,322	12%
1.5"	921	\$4,950,173	11%
2"	1,081	\$10,886,050	24%
3"	56	\$1,222,956	3%
4"	35	\$1,226,445	3%
6"	18	\$1,324,594	3%
8"	11	\$1,079,630	2%



17 | October 25, 2023

Basic Charge Derivation – FY 2024

		Meter			
Meter	Billing	Maintenance	Public Fire	Total	Total
Size	\$/bill	\$/mtr/yr	\$/mtr/yr	\$/bi-mo	\$/mo
5/8-inch	\$16.23	\$4.41	\$12.28	\$32.93	\$24.58
3/4-inch	\$16.23	\$6.62	\$18.42	\$41.27	\$28.75
1-inch	\$16.23	\$11.03	\$30.71	\$57.97	\$37.10
1 1/2-inch	\$16.23	\$22.06	\$61.41	\$99.70	\$57.97
2-inch	\$16.23	\$35.29	\$98.26	\$149.78	\$83.01
3-inch	\$16.23	\$77.19	\$214.94	\$308.36	\$162.30
4-inch	\$16.23	\$138.95	\$386.89	\$542.07	\$279.15
6-inch	\$16.23	\$308.78	\$859.75	\$1,184.76	\$600.50
8-inch	\$16.23	\$529.33	\$1,473.85	\$2,019.42	\$1,017.82
10-inch	\$16.23	\$838.11	\$2,333.60	\$3,187.94	\$1,602.09

Bi-Monthly Basic Charge

	Fiscal Year						
Proposed Rates	2023	2024	2025	2026	2027	2028	
Effective Date	Jan 2023	Jan 2024	Jan 2025	Jan 2026	Jan 2027	Jan 2028	
Meter Size							
5/8-inch	\$29.55	\$32.93	\$36.22	\$38.75	\$41.47	\$44.37	
3/4-inch	\$36.30	\$41.27	\$45.40	\$48.58	\$51.98	\$55.62	
1-inch	\$49.79	\$57.97	\$63.76	\$68.23	\$73.00	\$78.11	
1 1/2-inch	\$83.52	\$99.70	\$109.67	\$117.35	\$125.56	\$134.35	
2-inch	\$124.00	\$149.78	\$164.76	\$176.29	\$188.63	\$201.83	
3-inch	\$252.17	\$308.36	\$339.20	\$362.94	\$388.35	\$415.54	
4-inch	\$441.06	\$542.07	\$596.28	\$638.02	\$682.68	\$730.46	
6-inch	\$960.50	\$1,184.76	\$1,303.23	\$1,394.46	\$1,492.07	\$1,596.52	
8-inch	\$1,635.11	\$2,019.42	\$2,221.36	\$2,376.85	\$2,543.23	\$2,721.26	
10-inch	\$2,579.55	\$3,187.94	\$3,506.73	\$3,752.20	\$4,014.86	\$4,295.90	



19 | October 25, 2023

Monthly Basic Charge

			Fice	al Year		
_			FISC	ai Year		
Proposed Rates	2023	2024	2025	2026	2027	2028
Effective Date	Jan 2023	Jan 2024	Jan 2025	Jan 2026	Jan 2027	Jan 2028
Meter Size						
5/8-inch	\$22.81	\$24.58	\$27.04	\$28.93	\$30.96	\$33.12
3/4-inch	\$26.18	\$28.75	\$31.63	\$33.84	\$36.21	\$38.75
1-inch	\$32.92	\$37.10	\$40.81	\$43.67	\$46.72	\$48.99
1 1/2-inch	\$49.79	\$57.97	\$63.76	\$68.23	\$73.00	\$78.11
2-inch	\$70.03	\$83.01	\$91.31	\$97.70	\$104.54	\$111.85
3-inch	\$134.11	\$162.30	\$178.53	\$191.03	\$204.40	\$218.71
4-inch	\$228.56	\$279.15	\$307.07	\$328.56	\$351.56	\$376.17
6-inch	\$488.28	\$600.50	\$660.54	\$706.78	\$756.26	\$809.20
8-inch	\$825.58	\$1,017.82	\$1,119.61	\$1,197.98	\$1,281.84	\$1,371.57
10-inch	\$1,297.81	\$1,602.09	\$1,762.30	\$1,885.66	\$2,017.65	\$2,158.89



Annual Capital Charge

		Fiscal Year					
Proposed Rates	2023	2024	2025	2026	2027	2028	
Capital Charge, \$	5/yr Jan 2023	Jan 2024	Jan 2025	Jan 2026	Jan 2027	Jan 2028	
Potable Water N	leter Size						
5/8-inch	\$99.92	\$163.45	\$180.00	\$231.00	\$284.00	\$340.00	
3/4-inch	\$149.88	\$245.17	\$270.00	\$346.00	\$425.00	\$510.00	
1-inch	\$249.79	\$408.61	\$450.00	\$576.00	\$708.00	\$850.00	
1 1/2-inch	\$499.57	\$817.21	\$899.00	\$1,151.00	\$1,416.00	\$1,699.00	
2-inch	\$799.31	\$1,307.54	\$1,439.00	\$1,842.00	\$2,265.00	\$2,718.00	
3-inch	\$1,748.49	\$2,860.23	\$3,147.00	\$4,028.00	\$4,954.00	\$5,945.00	
4-inch	\$3,147.29	\$5,148.40	\$5,664.00	\$7,249.00	\$8,917.00	\$10,700.00	
6-inch	\$6,993.96	\$11,440.89	\$12,585.00	\$16,109.00	\$19,814.00	\$23,777.00	
8-inch	\$11,989.65	\$19,612.96	\$21,575.00	\$27,616.00	\$33,967.00	\$40,760.00	
10-inch	\$18,983.61	\$31,053.84	\$34,160.00	\$43,724.00	\$53,781.00	\$64,537.00	



21 | October 25, 2023

Consumption Rate – Hundred Cubic Feet

			Fiscal Year			
Proposed Rates	2023	2024	2025	2026	2027	2028
Usage, \$/ccf	Jan 2023	Jan 2024	Jan 2025	Jan 2026	Jan 2027	Jan 2028
Potable Water (1	L) \$4.87	\$5.42	\$5.96	\$6.38	\$6.83	\$7.30
Recycled Water	\$3.40	\$3.47	\$3.82	\$4.09	\$4.38	\$4.68

⁽¹⁾ also applies to construction and fireline water use



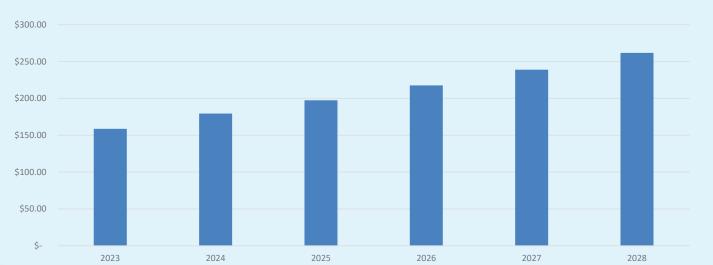
Average Single Family Customer Charges

	Proposed					
	Jan 2023	Jan 2024	Jan 2025	Jan 2026	Jan 2027	Jan 2028
Bi-monthly Basic Charge: 5/8"	\$29.55	\$32.93	\$36.22	\$38.75	\$41.47	\$44.37
Capital Charge, 5/8"	\$21.95	\$27.24	\$30.00	\$38.50	\$47.33	\$56.67
Usage Charge (ccf): 22	\$107.14	\$119.23	\$131.15	\$140.33	\$150.15	\$160.67
Total Water Bill + Capital Charge	\$158.64	\$179.40	\$197.37	\$217.59	\$238.96	\$261.70
\$ Change		\$20.76	\$17.97	\$20.22	\$21.37	\$22.74



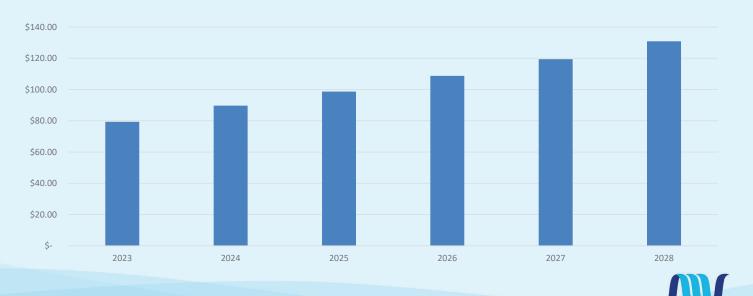
23 | October 25, 2023

Average Single Family Bi-Monthly Charges





Average Single Family Monthly Charges




25 | October 25, 2023

MesaWater DISTRICT®

Household Use Per Day

Bottled Water



Mesa Water District



- Average Daily Use (Family of 4)
- 240 Gallons Per Day
- \$2.73 per day



Next Steps

Date	Action
Wednesday, October 25, 2023	Receive Final Draft of Rate Study
Wednesday, October 25, 2023	Schedule Public Hearing
Thursday, October 26, 2023	Mail Proposition 218 Notice
Wednesday, December 13, 2023	Conduct Public Hearing



27 | October 25, 2023

Recommendation

- Direct staff to finalize the proposed rate schedule for Calendar Years 2024 through 2028.
- Direct staff to proceed with Proposition 218 notice preparation and mailing.
- Direct staff to schedule a public hearing for December 13, 2023.

QUESTIONS?

MesaWater

29 | October 25, 2023

THANK YOU!

