

MWDOC Update to Mesa Water District




Harvey De La Torre, Interim General Manager June 14, 2023

Overview

- Water Supply & Demand Conditions
 - SWP 100% "Table A" Allocation
 - Colorado River Conditions
 - Projected Demands & Storage for 2023
- Metropolitan Activities
 - MET Rates for 2023 & 2024
 - Colorado River Lower Basin State's Plan
 - Status of Regional Recycling Project (Carson)

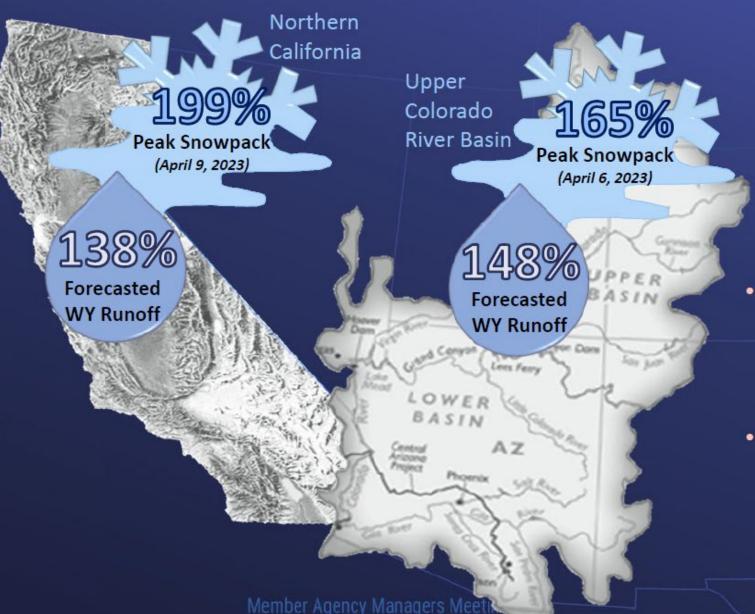




Hydrologic Conditions: Near-Record Breaking

State Water Project Supply

- 100% State Water Project Allocation
- Reservoirs across the state are filling
- Surplus supplies available

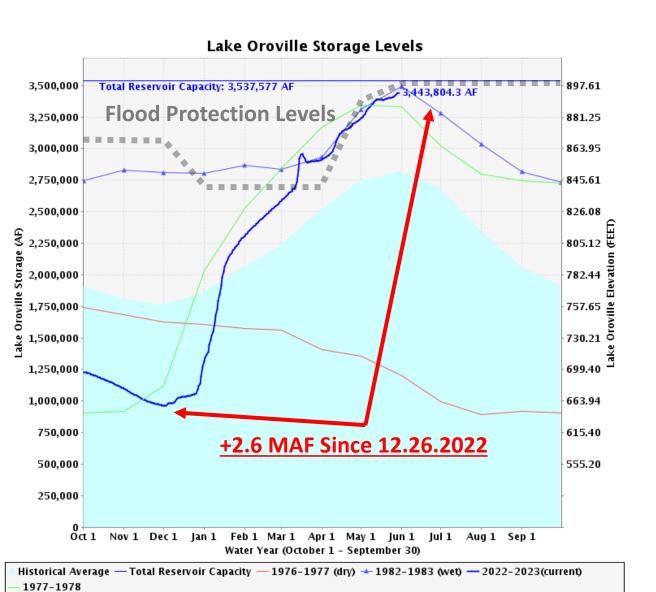


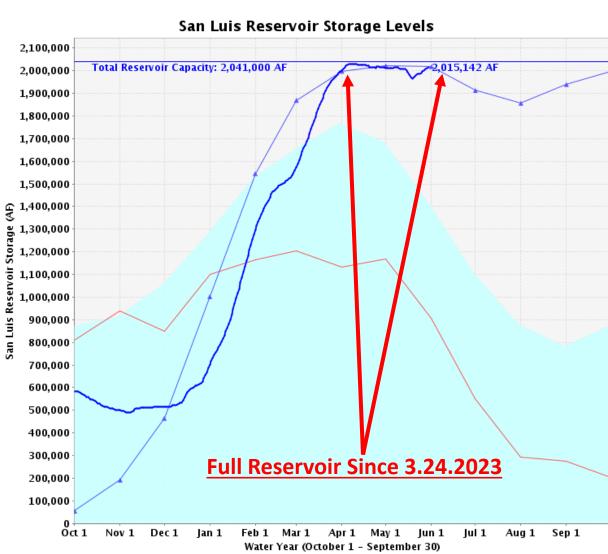
Colorado River Supply

- Access to Metropolitan's supply will not be limited in 2023-24
- Lake Mead expected to gain storage (~13 ft from current levels)

Lake Oroville & San Luis Storage Levels





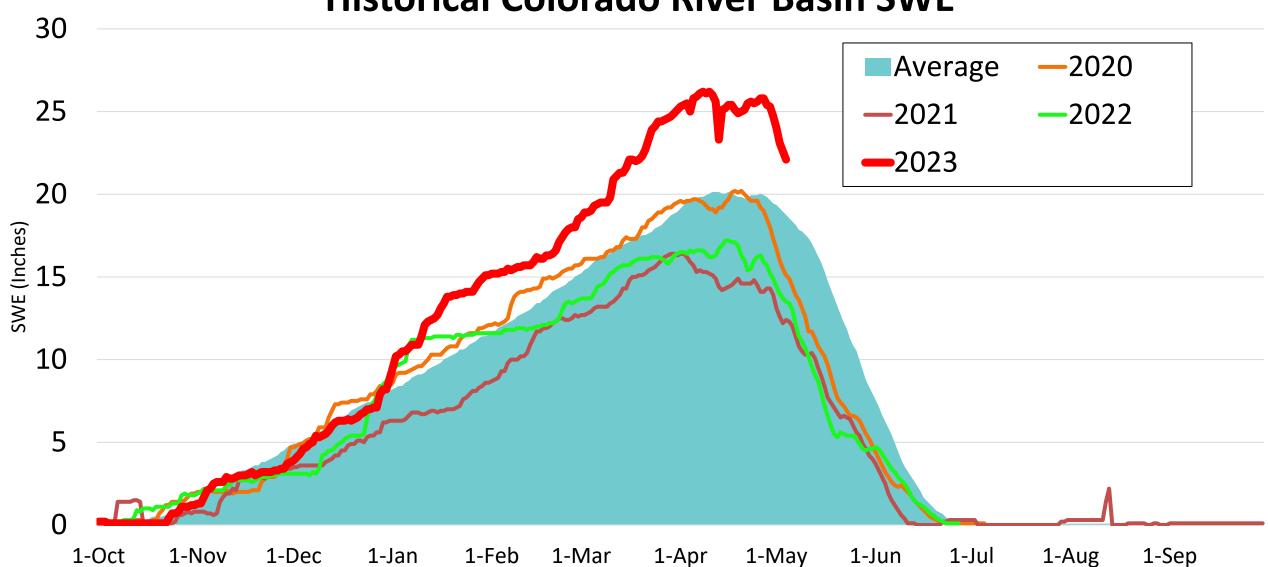


Historical Average — Total Reservoir Capacity — 1976-1977 (dry) - 1982-1983 (wet) — 2022-2023(current)

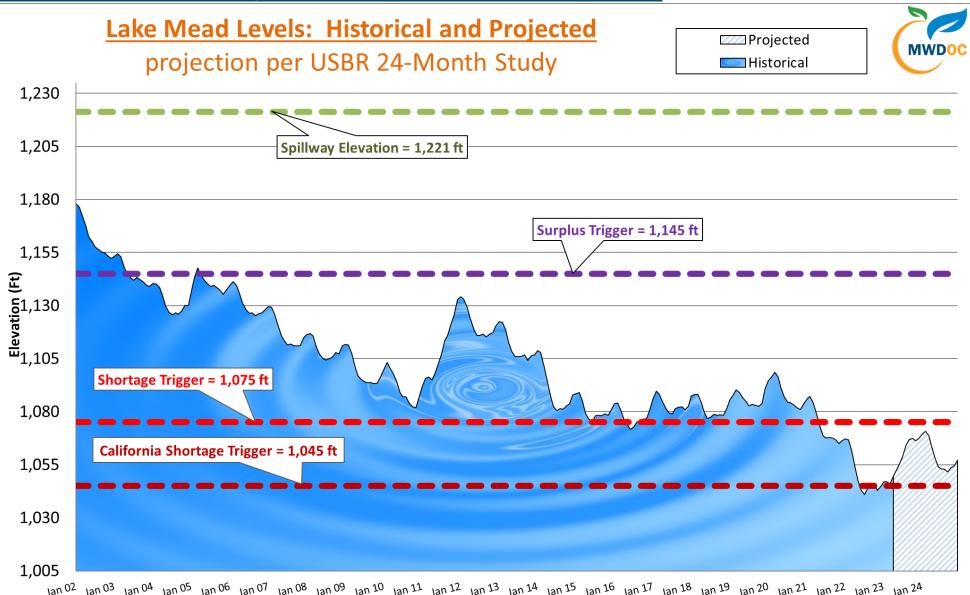
Colorado River Basin Snow Water Equivalent







Lake Mead Estimated 24 Month Projected Levels

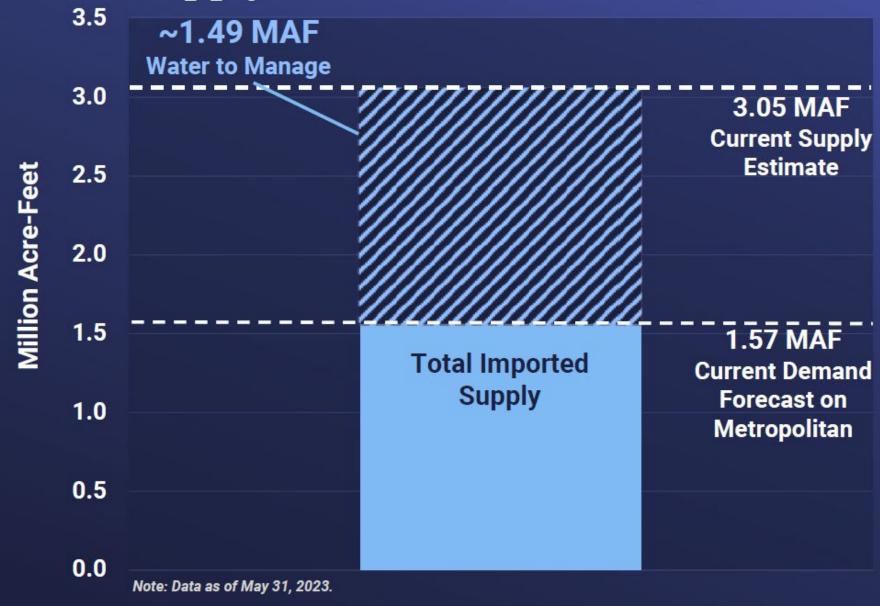




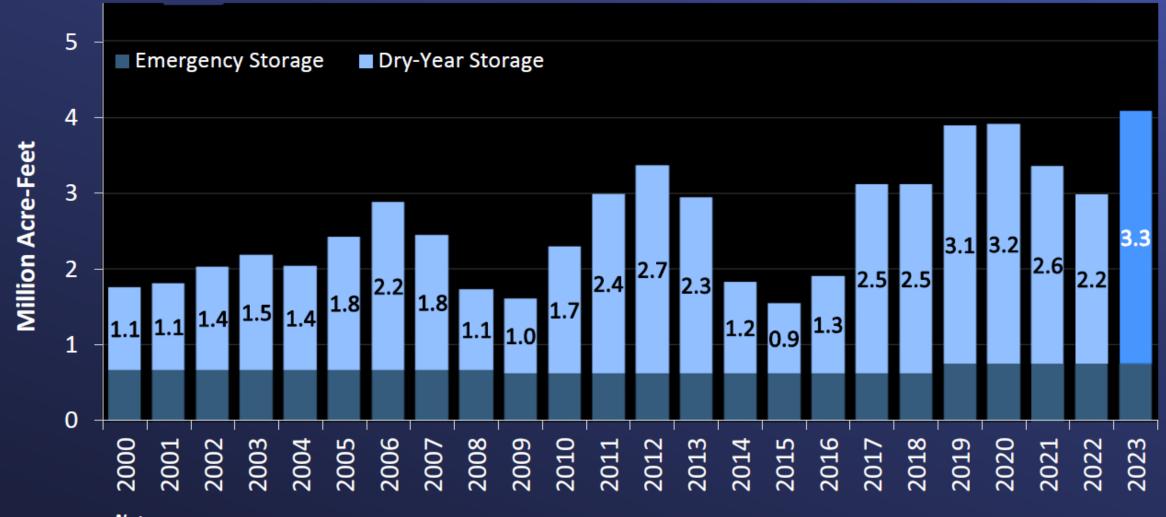




2023 Water Supply/Demand Balance: Regional View



Metropolitan Projecting to Refill Storage Accounts End-of-Year Balances



Note:

2023 end-of-year balance is preliminary as they are subject to DWR adjustments and USBR final accounting.

Adopted MET Rates and Charges

Rates & Charges Effective Jan. 1	2023 (Current)	2024 (Approved)
Tier 1 Supply Rate (\$/AF)	\$321	\$332
Tier 2 Supply Rate (\$/AF)	\$530	\$531
System Access Rate (\$/AF)	\$368	\$389
Water Stewardship Rate (\$/AF)	\$0	\$0
System Power Rate (\$/AF)	\$166	\$182
Full Service Untreated Volumetric Costs (\$/AF)		
Tier 1	\$855	\$903
Tier 2	\$1,064	\$1,102
Treatment Surcharge (\$/AF)	\$354	\$353
Full Service Treated Volumetric Costs (\$/AF)		
Tier 1	\$1,209	\$1,256
Tier 2	\$1,418	\$1,455
Readiness-to-Serve Charge (\$M)	\$154	\$167
Capacity Charge (\$/cfs)	\$10,600	\$11,200
Overall Rate Increase	5.0%	5.0%

Lower Basin Plan Terms

Lower Basin Plan does not require the Secretary to unilaterally exercise her authorities to implement reductions or contemplate any waiver of those authorities

New Conservation

- Minimum of 3 million acre-feet (maf) of system conservation in 2023-2026
 - At least 1.5 maf by end of 2024
- New conservation up to 2.3 maf will be federally compensated under IRA
 - Compensated conservation will be mandatory, enforceable, measurable, verifiable, and nonretrievable

Phase 1 - Program Schedule





Environmental Planning

IN PROGRESS



Early Delivery Projects

IN PROGRESS



Design and Construction

FUTURE



Start-up and Operations

FUTURE

Program Overview – Phase 1



Program Overview – Phase 2







Thank you for your attention.

Please **let us know** if you have questions.

Backup Slides



MET Key Budget Assumptions as Adopted



^{*} Includes water sales, exchanges, and wheeling

Next Steps: Climate Adaptation Master Plan



Planning Process Goals

- Memorialize issues raised in the February Board Retreat
- Provide context and high-level goals
- Initiate mutual understanding around key terms
- Identify policy and planning issues to be addressed through the planning process

Key Terms

- Reliability
- Resiliency
- Financial Sustainability
- **Affordability**