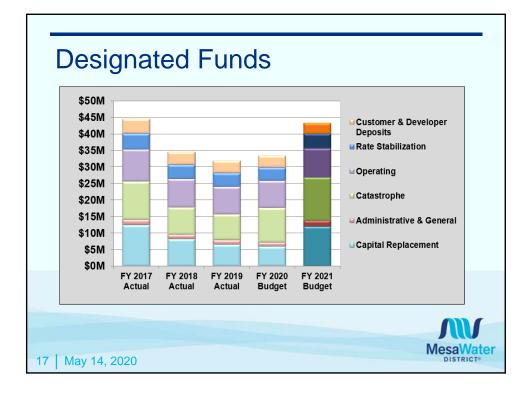
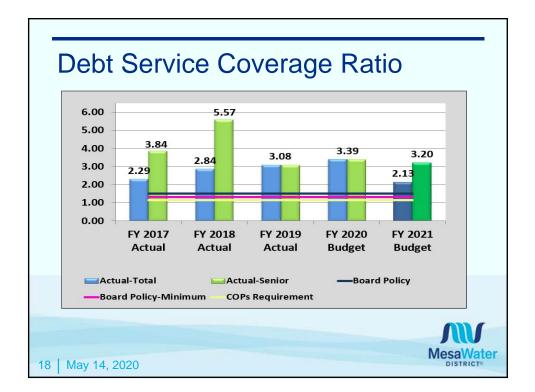


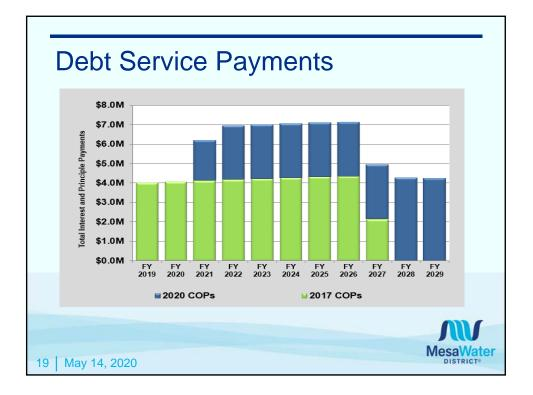
ncreased water costs:			U	
		Per Acre Foot		
		Replenishment	Recycled	Imported
Year		Assessment	Water	Variable Cost
2016	Actual	322.00	408.00	923/942
2017	Actual	402.00	478.40	942/979
2018	Actual	445.00	738.00	979/1,015
2019	Actual	462.00	838.00	1,015/1,050
2020	Actual	487.00	867.00	1,050/1,078
2021	Budgeted	487.00	905.00	1,078/1,131

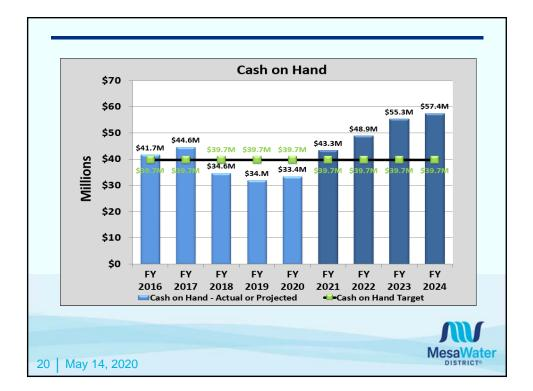


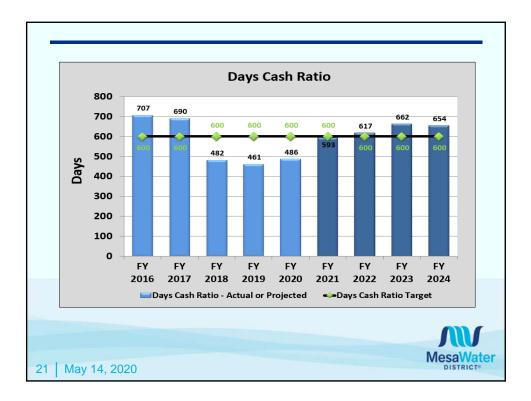


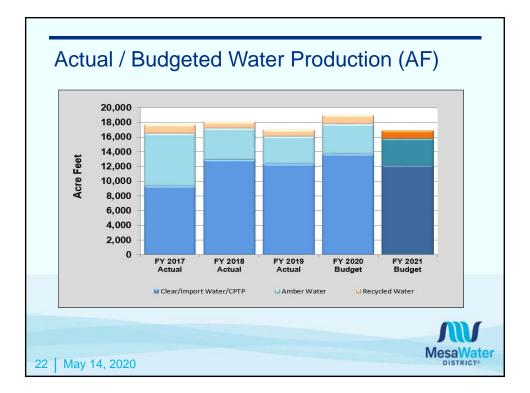


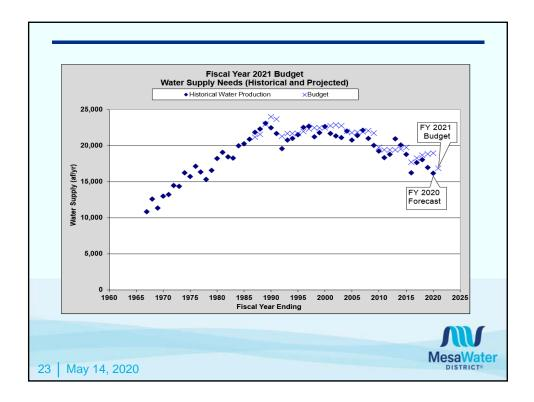


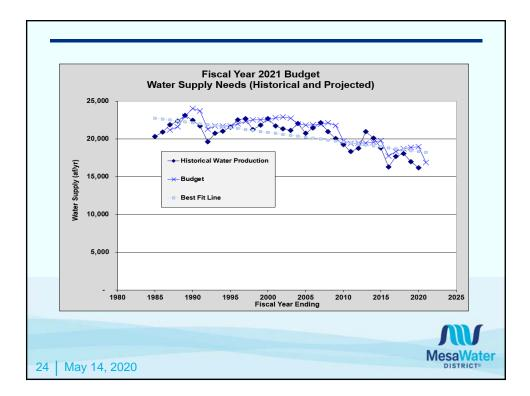


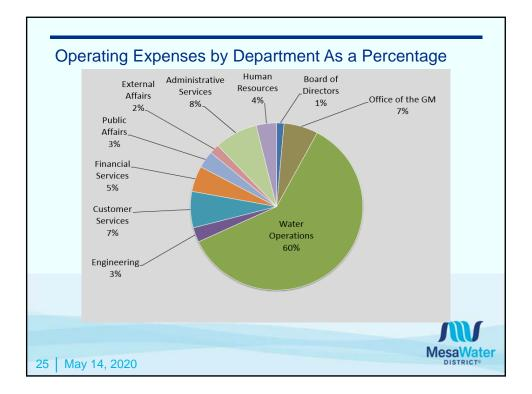




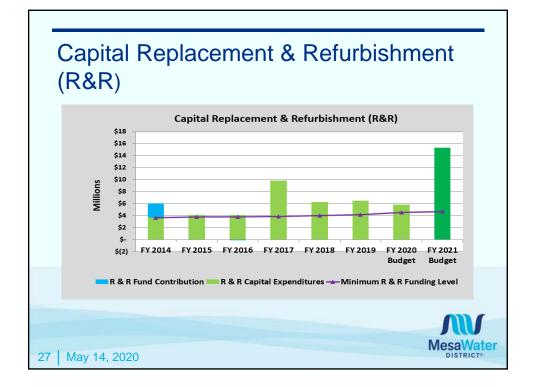








Description	Amount	Percent o Total
Croddy/Chandler Well Construction	\$ 7,283,650	34.0%
Internal Labor, Material, Overhead & Contingency	2,812,880	13.1%
MWRF Education Center	2,799,371	13.1%
Abandoned Vault Closures	2,257,652	10.6%
IT Upgrades & Project Support	2,033,170	9.5%
Valve and Pipeline Replacements	1,145,060	5.3%
Operations Routine Capital (Hyd., Valves, Meters, etc.)	1,000,000	4.7%
District Facilities Upgrade	917,500	4.3%
Reservoir Upgrades	397,085	1.8%
On-Call Services (Design, Paving, Const., & CM)	250,000	1.2%
Pipeline Integrity Testing Program	250,000	1.2%
Operations Non-Routine Capital (Vehicles, Other)	174,000	0.8%
Other Agency Projects	75,000	0.4%
Total Capital	\$ 21,395,368	100.0%



District Memberships	Cost
Association of California Water Agencies	\$25,300
AWWA Water Research Foundation	\$11,650
California Special Districts Association	\$7,650
Association of CA Cities - Orange County	\$5,000
CalDesal	\$5,000
Costa Mesa Chamber of Commerce	\$5,000
Orange County Business Council	\$5,000
UCI Water Board	\$5,000
California Municipal Utilities Association	\$4,500
American Water Works Association	\$4,300
California Water Efficiency Partnership	\$4,150
WateReuse	\$3,900
The Bond Buyer	\$3,450
Urban Water Institute	\$2,500

District Memberships	Cost
Foundation for Cross Connection Control & Hydraulic Research	\$1,000
Newspaper Subscriptions	\$1,000
Orange County Forum	\$1,000
Southern California Water Committee	\$1,000
Newport Beach Chamber of Commerce	\$600
Mountain Counties Water Resources Association	\$550
South Coast Metro Alliance	\$400
Southwest Membrane Operator Association	\$300
Friends of Costa Mesa Libraries	\$100
Independent Special Districts of Orange County	\$50
Total District Memberships	\$99,000
 District Memberships increased \$9,000 from FY 2020) in FY 202 ⁻ Mesaw

Board Conferences & Seminars		
Board Conference and Seminar	Cost	
ACWA/JPIA Fall Conference	\$6,000	
ACWA/JPIA Spring Conference	\$6,000	
ACWA DC Conference	\$3,000	
Urban Water Institute Conferences	\$3,000	
ACWA Committee Meetings	\$2,000	
CSDA Annual Conference	\$2,000	
Miscellaneous Conferences & Seminars	\$2,000	
ACWA Legislative Symposium	\$1,000	
AWWA ACE Conference	\$1,000	
CA-NV AWWA Fall Conference	\$1,000	
California United Water Conference	\$1,000	
Colorado River Water Users Association Conference	\$1,000	
CSDA Legislative Days	\$1,000	
Total Board Conferences and Seminars	\$30,000	
Board Conferences & Seminars decrea	sed \$10,000	
in FY 2021 from FY 2020		
May 14, 2020	MesaWa	

Community Outreach Event	Cost
Community Chats	\$25,000
Association of California Water Agencies	\$10,500
Orange County Fair	\$10,500
Orange County Water Summit	\$7,500
KOCI	\$6,500
Cal Desal Conference Lunch	\$5,000
Concerts in the Park	\$5,000
Environmental Nature Center	\$5,000
Festival of Children @ South Coast Plaza	\$5,000
I Heart Costa Mesa	\$4,860
Vanguard University	\$2,750
Industry Events	\$2,500
Costa Mesa High School & Estancia High School	\$2,000
Newport Chamber of Commerce	\$2,000
Southern California Water Coalition	\$2,000

Urban Water Institute\$2,000Southwest Membrane Operator Association (SWMOA)\$1,500CALWEP Peer to Peer Sponsorship\$1,000Costa Mesa Lions\$1,000Ducks Unlimited\$1,000Newport Mesa Unified Schools Foundation\$1,000Orange County Tax\$500Save Our Youth (S.O.Y.)\$250Total Community Outreach\$104,360Community Outreach increased by \$13,500 in FY2021 from FY 2020.	Community Outreach Event	Cost
CALWEP Peer to Peer Sponsorship\$1,000Costa Mesa Lions\$1,000Ducks Unlimited\$1,000Newport Mesa Unified Schools Foundation\$1,000Orange County Tax\$500Save Our Youth (S.O.Y.)\$250Total Community Outreach\$104,360Community Outreach increased by \$13,500 in FY		\$2,000
Costa Mesa Lions\$1,000Ducks Unlimited\$1,000Newport Mesa Unified Schools Foundation\$1,000Orange County Tax\$500Save Our Youth (S.O.Y.)\$250Total Community Outreach\$104,360Community Outreach increased by \$13,500 in FY		\$1,500
Ducks Unlimited\$1,000Newport Mesa Unified Schools Foundation\$1,000Orange County Tax\$500Save Our Youth (S.O.Y.)\$250Total Community Outreach\$104,360Community Outreach increased by \$13,500 in FY		. ,
Newport Mesa Unified Schools Foundation\$1,000Orange County Tax\$500Save Our Youth (S.O.Y.)\$250Total Community Outreach\$104,360Community Outreach increased by \$13,500 in FY	Costa Mesa Lions	\$1,000
Orange County Tax\$500Save Our Youth (S.O.Y.)\$250Total Community Outreach\$104,360Community Outreach increased by \$13,500 in FY	Ducks Unlimited	\$1,000
Save Our Youth (S.O.Y.)\$250Total Community Outreach\$104,360• Community Outreach increased by \$13,500 in FY		
Total Community Outreach\$104,360• Community Outreach increased by \$13,500 in FY		
 Community Outreach increased by \$13,500 in FY 		+
3	Total Community Outreach	\$104,360
	5	,500 in FY



